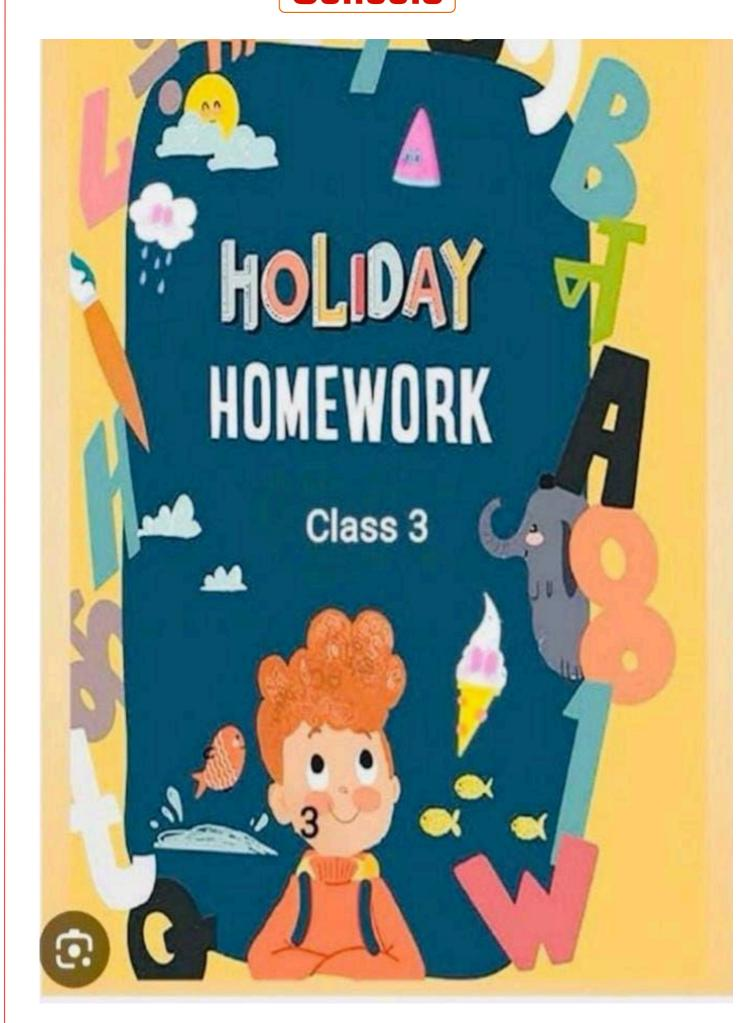
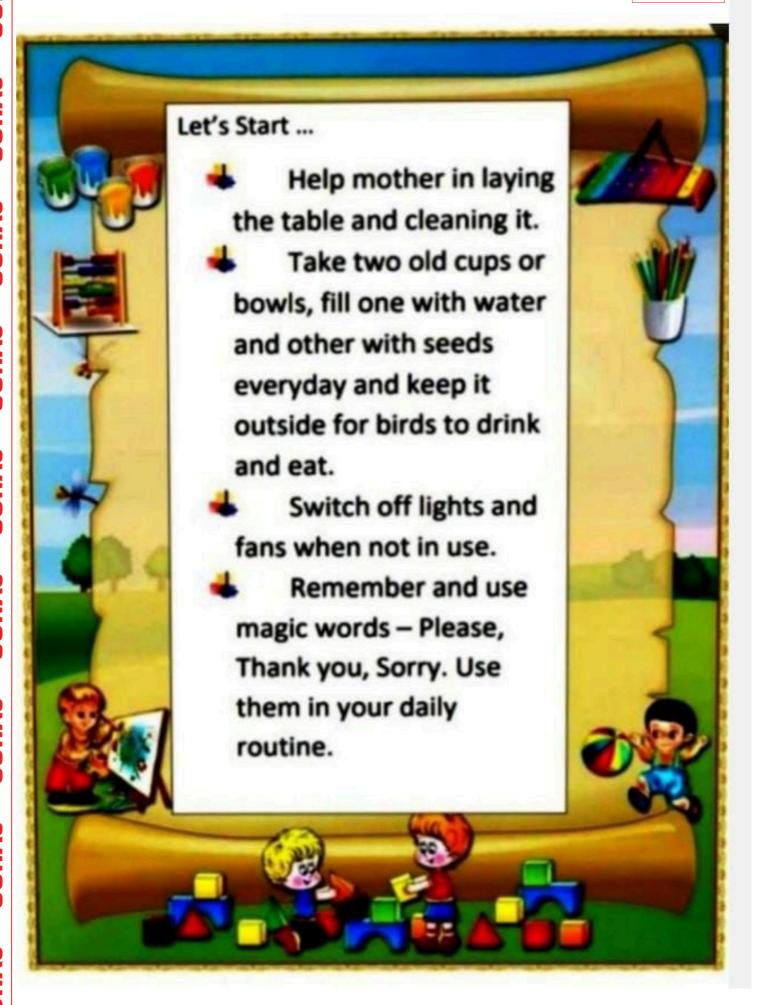
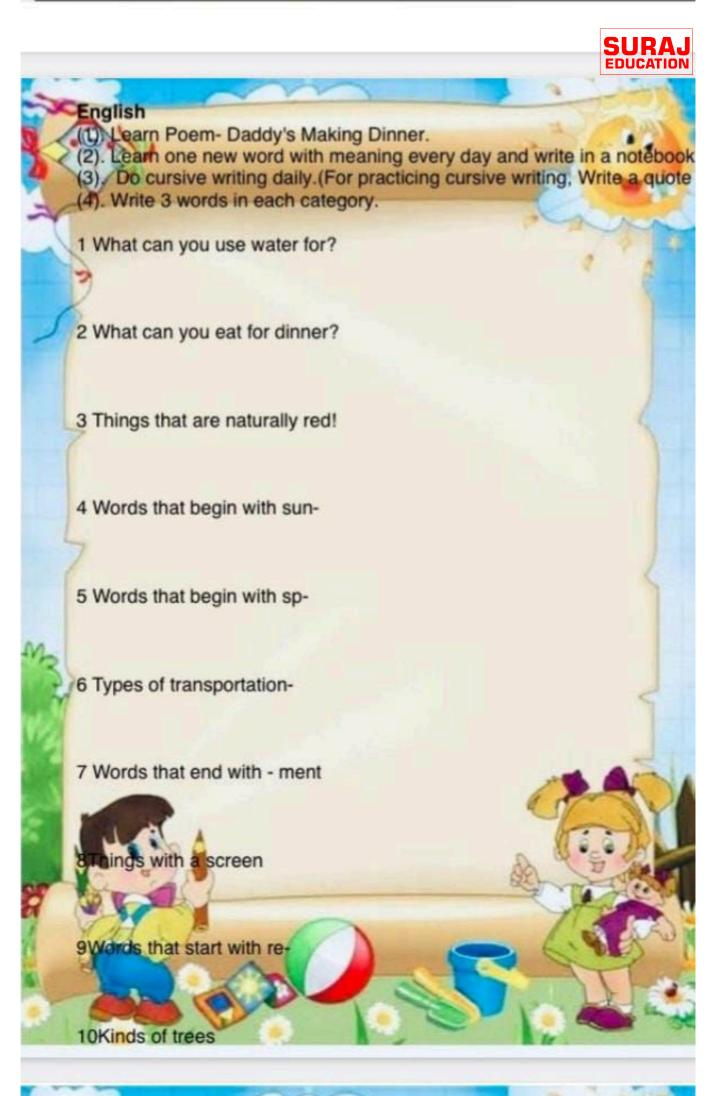
SURAJ Schools

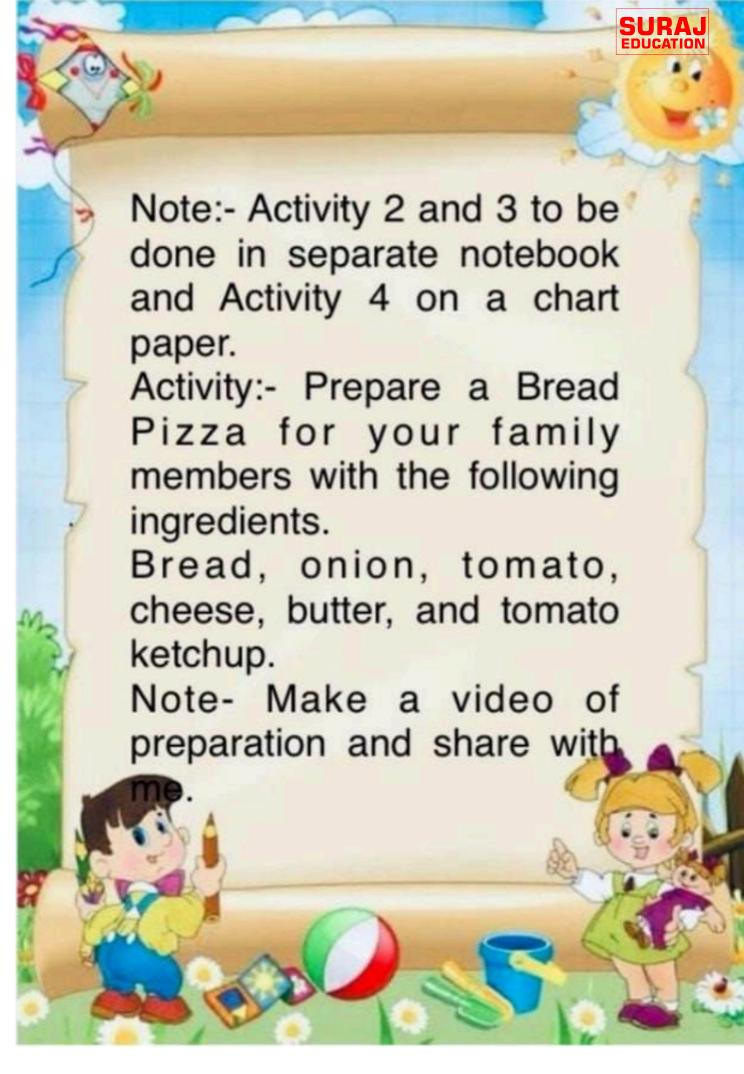












हिंदी



1.हिंदी सारांश पाठ 2,3 और 4 के कठिन शब्द कॉपी में लिखना और याद करना है।




- 2.हिंदी सारांश पाठ 2,3 और 4 के प्रश्न -उत्तर याद करें।
- 3 हिंदी की एक कॉपी में एक पेज सुलेख प्रतिदिन करना है।



- 4.20 नए शब्द लिखें ,जो आपने कहीं सुने हो या किसी कहानी में पढ़े हो।
- 5.एक गमले में एक पौधा लगाइए और उसकी देख भाल कीजिए।



6.A 4 शीट पर स्वर और व्यंजन का अलग -अलग वृक्ष तैयार कीजिए।



SURAJ SURAJ

MATHS



- Maths Activity:-Note down the 4- digit vehicle numbers of of any 5 vehicles then solve the following.
- 2) Write the number names of these four vehicles number.
- 3) Write the numbers in expanded form.
- Round off the numbers to the nearest 10 4)
- 5) Identify the numbers even number or odd number.
- 6) Arrange the numbers in columns and add.
- Write the successor and predecessor of the numbers.
- 8) Arrange the numbers in ascending and descending order.
- 9) Learn and write tables 2 to 20
- 10. Write names and colors of the vehicles you have selected.





Science

- 1.Learn all book exercise of lesson 1,2,3
- 2.Explore the newspaper along with your parents.
 Find ,read, cut and paste some articles
 on natural things like the sun,moon,stars,
 water bodies, mountain etc. on A3 sheets.
- 3. With the help an adult to make fruit salad for all the family members.
 - Make a list of all the fruits and other ingredients used and their quantity.

 Take a picture and share.
- 4. Take a sheet of paper. Choose any one carnivore or herbivore of your choice.

 Draw and colour its picture.
- 5. Eat a fruit of your choice. Draw and colour it speak few lines about it and share the video.

SOCIAL SCIENCE

- (1)Learn UT-1 Syllabus(chapter-1,2).
- (2)Learn all book exercise.
- (3) Make a three in one notebook and cover it with green. Write hard words of chapter 1 and 2 in it. Also learn them.



- (4) Take some old greeting cards and paste silver paper on them now make cut out of the moon and stars
- (5) Collect pictures of the eight planets and stick them in A3 size sheet to depict the solar system .Draw the sun at the centre.





(6) Take a map of the world and mark the different continents and ocean on it with the help of your book. Also learn the names of different continents and oceans.





(7) Collect pictured of different types of landforms on the Earth. Paste them in A4 size sheet and write a sentence about each of them.





हम बच्चे

हम बच्चे हँसते गाते हैं। हम आगे बढ़ते जाते हैं।

पथ पर बिखरे कंकड़ काँटे, हम चुन चुन दूर हटाते हैं।

आयें कितनी भी बाधाएँ, हम कभी नहीं घबराते हैं।

धन दौलत से ऊपर उठ कर, सपनों के महल बनाते हैं।

हम खुशी बाँटते दुनिया को, हम हँसते और हँसाते हैं।

सारे जग में सबसे अच्छे, हम भारतीय कहलाते हैं।

The Beach

Come to the beach Where the sea is blue And little white waves Come running at you.

A wave comes splashing Over your toes. You just stand still And away it goes.

We'll build a castle
Down by the sea
And look for shells
If you'll come with me.



Write new words from this poem and find their meanings with the help of a dictionary. Write them in your notebook.